Q X - 8 3 O





QX-830: At a Glance

- Scans/second: 300 to 1400
- Read Range: 1 to 30" (25 to 762 mm)
- Optional Embedded Ethernet TCP/IP & EtherNet/IP
- IP65 Enclosure



ESP[®] Easy Setup Program: Single-point software solution provides guick and easy setup and configuration of all Microscan readers.



EZ Button: This performs reader setup and configuration with no computer required.



Visible Indicators: Performance indicators include "good read" green flash and LEDs.



QX Platform: Quick Connect system and X-Mode technology combine to provide simple connectivity, networking, and high performance decoding.

For more information on this product, visit www.microscan.com.

QX-830: Available Codes



All Standard



MicroPDF PDF417



Compact Industrial Laser Scanner

The OX-830 laser scanner combines flexible connectivity with high performance decoding capabilities to reliably read 1D barcodes in almost any automation environment. In addition to the Quick Connect System and X-Mode Technology, the QX-830 features IP65 industrial sealing and optional embedded Ethernet protocols.

High performance, simple connectivity, and the highest quality enclosure make the QX-830 an ideal laser scanner for any industrial application.



X-Mode Technology

- M12 Ultra-Lock™ connectors and cordsets
- Plug and play setup

Quick Connect System

• Single or multi-scanner solutions

High Performance

Aggressive decoding capabilities allow reliable reading of barcodes out to 30" (762 mm), at up to a 10" (254 mm) beam width.

Real-time Feedback

Visible LED indicators on the side of the scanner and a "good read" green flash projecting from the front window provide confirmation of the scanner's performance. The green flash is visible within a complete 360 degree radius from the scanner.

· Decodes damaged,

- poorly printed, or misaligned codes
- · Ensures high read rates and throughput

Ethernet Protocols

The QX-830 includes optional embedded Ethernet TCP/ IP and EtherNet/IP for high speed communication.

Flexibility

The compact size of the QX-830 allows flexible positioning for a variety of applications.

Application Examples

- Any industrial environment from light to heavy duty
- · Conveyor lines
- Packaging and sortation
- · Electronics production
- Embedded within machinery

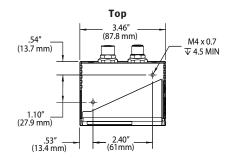


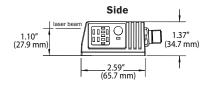
QX-830 COMPACT INDUSTRIAL LASER SCANNER

SPECIFICATIONS AND OPTIONS

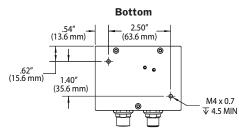
MECHANICAL

Depth: 2.59" (66 mm) **Width:** 3.47" (88 mm) Height: 1.38" (35 mm) Weight: 7.5 oz. (212 g)









ENVIRONMENTAL

Enclosure: Die-cast aluminum, IP65 rated Operating Temperature: 0° to 50° C (32° to 122° F)

Storage Temperature: -29° to 70° C (-20° to 158° F)

Humidity: Up to 90% (non-condensing)

EMISSIONS

Heavy Industrial: EN 61000-6-2:2005 Radiated Emissions: EN 55022:2006 Class A 30-1000 MHz Conducted Emissions: EN 55022:2006 Class A .15-30 MHz

COMMUNICATION INTERFACE

Interface: RS-232/422/485 or Ethernet

SYMBOLOGIES

Standard: Code 39, Codabar, Code 93, Interleaved 2 of 5, Code 128, PDF417, Micro PDF417, Pharmacode, UPC, GS1 Databar Applications Standard: UCC/EAN-128, AIAG

LASER LIGHT

Type: Laser diode **Output Wavelength:** 655 nm nominal



Operating Life: 50,000 hours @ 25° C Safety Class: Visible laser: CDRH Class II, 655 nm

READ RANGES¹

LOW DENSITY RANGE DATA

Narrow-bar-width	Read Range
.0075" (.191 mm)	10 to 12" (254 to 305 mm)
.010" (.254 mm)	7 to 16" (178 to 406 mm)
.015" (.381 mm)	6 to 19" (152 to 483 mm)
.020" (.508 mm)	5 to 22" (127 to 558 mm)
.040" (1.02 mm)	4 to 30" (102 to 762 mm)

MEDIUM DENSITY RANGE DATA

.0075" (.191 mm)	2.5 to 5.5" (64 to 140 mm)
.010" (.254 mm)	1.5 to 7.0" (38 to 178 mm)
.015" (.381 mm)	1.5 to 8.5" (38 to 216 mm)
.020" (.508 mm)	1.5 to 11" (38 to 280 mm)
.030" (.762 mm)	1.0 to 12" (25 to 304 mm)

HIGH DENSITY RANGE DATA

.0033" (.084 mm)	Call Microscan
.005" (.127 mm)	4 to 5.0" (102 to 127 mm)
.0075" (.191 mm)	3.5 to 6.75" (89 to 171 mm)
.010" (.254 mm)	3.25 to 8" (82 to 203 mm)
.015" (.381 mm)	3.25 to 9" (82 to 228 mm)1

¹Ranges based on a Grade A, Code 39 label. If your read range falls outside the above ranges, please call Microscan. Data subject to change

SCANNING PARAMETERS

Mirror Type: Rotating, 10-faceted Optional Raster Mirror Image: 10 raster scan lines over a 2° arc (or 0.500" raster height at 8" [203 mm] distance) Scan Rate: Adjustable from 300 to 1400 scans/sec. Scan Width Angle: Typically 60° Pitch: ±50° max. Skew: ±40° max. Label Contrast: 25% min. absolute dark to light differential at 655 nm wavelength

PROTOCOLS

Point-to-Point, Point-to-Point w/RTS/CTS, Point-to-Point w/XON/XOFF, Point-to-Point w/RTS/CTS & XON/XOFF, Multidrop, Daisy Chain, User-Defined Multidrop, Ethernet TCP/IP, EtherNet/IP

CONNECTOR B

Pin Assignment TxD/RTS

10 RxD/CTS

Power

Ground Trigger

Input Common

Input 1 422/485 TxD (+ 422/485 TxD (-)

485 RyD 422/485 RxD (-

Terminated

9

M12 12-pin socket:

PIN ASSIGNMENTS CONNECTOR A M12 12-pin plug:

Pin /	Assignment 2 3
9	Host RxD
10	Host TxD
2	Power
7	Ground
1	Trigger
8	Input Common
3	Default
4	New Master
5	Output 1
11	Output 2
6	Output 3
12	Output Common

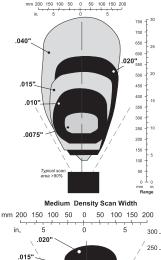
ETHERNET CONFIGURATION CONNECTOR B M12 8-pin socket

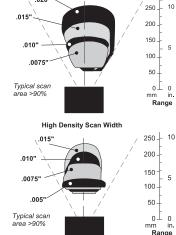


	Assignment
1	Terminated
	Terminated
3	Terminated
4	TX (-)
	RX (+)
6	TX (+)
7	Terminated
8	RX (–)

ELECTRICAL

Power Requirement: 10-28 VDC, 200 mV p-p max ripple, 180mA at 24 VDC (typ.)





Note: Data subject to change.

DISCRETE I/O

Input 1: (Trigger/New Master): Optoisolated, 4.5-28V rated, (13 mA at 24 VDC) New Master is (-) to signal ground Outputs (1, 2 & 3): Optoisolated,

1–28V rated, ($\rm I_{ce}$ <100 mA at 24 VDC, current limited by user)

SAFETY CERTIFICATIONS

CDRH, FCC, UL/cUL, CE, CB, BSMI (compliant)

ROHS/WEEE COMPLIANT

ISO CERTIFICATION

Issued by TüV USA Inc, Member of TÜV NORD Group, Cert No. 06-1080

©2009 Microscan System, Inc. SP003D 03/09 Read Range and other performance data is determined using high quality Grade A symbols per ISO/IEC 15415 and ISO/IEC 15416 in a 25° C environment. For application-specific Read Range results, testing should be performed with symbols used in the actual applications. Microscan Applica-tions Engineering is available to assist with evaluations. Results may vary depending on symbol quality. **Warranty**–One year limited warranty on parts and labor. Extended warranty available.

MICROSCAN

Microscan Systems Inc.

Tel 425 226 5700 / 800 251 7711 Fax 425 226 8250 Microscan Europe Tel 31 172 423360 / Fax 31 172 423366

Microscan Asia Pacific

Tel 65 6846 1214 / Fax 65 6846 4641

www.microscan.com

Product Information: info@microscan.com Auto ID Support: helpdesk@microscan.com Vision Support: visionsupport@microscan.com NERLITE Support: nerlitesupport@microscan.com

Low Density Scan Width